

Beyond ADA: Multigenerational Public Restroom Design

An Introduction to Accommodation Solutions from Bobrick & Koala Kare





Driving Factors

- Multigenerational demographic shifts
 - 64 million Americans now live in multigenerational households
 - 20% of Americans are working past age 65
 - Millennials now represent about 35% of the workforce
 - Parents are spending twice as much time with their children as they did 50 years ago.



Incentives for Universal Design

- Benefits
 - Collaboration among more people
 - Political support/community building
 - Active, safe, connected citizens
 - More satisfied patrons
 - Tax and/or government incentives



Know Your Users

- Some building types may require exceeding ADA requirements
- For example, mobility scooter users require larger turning radiuses
- Will any of these user types use the facility?
 - Children
 - The elderly
 - Special needs users
 - Caregivers
 - Pregnant or nursing mothers
 - Transgender individuals
 - Obese users

Redefining Restroom Design

- User needs drive the development of sustainable, hygienic products
- COVID-19 sensitivities influence hygiene- and wellness-driven design strategies
- Diabetics/nursing mothers' needs, and cultural diversity drive privacy solutions



A New Standard for Privacy

- Influenced by evolving needs and preferences:
 - Health issues
 - Personal preference
 - Transgender population
- Privacy now accessible for mid-range projects as well as prestige
- U.S. catching up to international privacy options



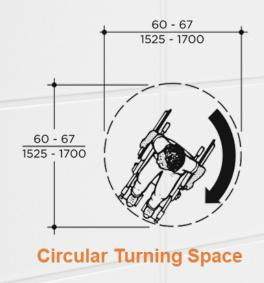
Exceeding ADA Requirements

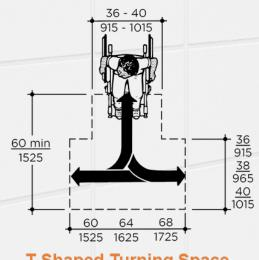
- Exceed minimum dimensions
- Modified space allocation, layouts and paths of travel
- Additional amenities to support those with physical limitations



Turning Spaces

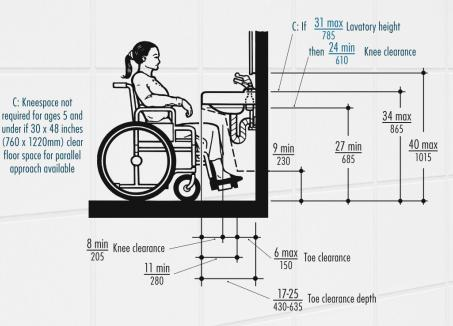
- Circular turning space
 - Allows 180-degree or 360-degree turn
- T-shaped turning space
 - Allows 3-point turn
 - Can conserve space
- Portion of 60" space can be under fixtures, lavatories or accessories as long as knee and toe clearance is provided.





Clear Floor Space

- Clear floor space in front and under lavatory:
 - 2010 ADA, 2017 ICC (Existing Buildings): 30" wide by 48" deep min.
 - 2017 ICC (New Buildings):
 30" wide by 52" deep min.
 - Toe clearance 17" min. to 25" max.
 - Toe clearance at least
 9" above finish floor for full depth.



Compliant Restroom Accessories

- Controls must:
 - Be operable with one hand, without tight grasping, pinching of the fingers, or twisting of wrist
 - Require less than 5 lbs. of force.
- Solutions can include:
 - Hygienic, touchless, sensor operated dispensers and faucets
 - Compliant manual accessories



Touchless, ADA-Compliant Solutions from Bobrick



B-29744

Automatic Roll

Paper Towel

Dispenser



Shown: Matte Black B-852 Soap Dispenser, B-8872 Faucet

B-38030 **TrimLineSeries™** 3-in-1 Unit

Bobrick Accessories to Meet ADA Leading Edges Requirements

B-7125



B-3706

B-3725

Baby Changing Stations

- Increasingly found in all restroom types, including family restrooms
- 73% of parents are more likely to visit businesses with baby changing stations
- BABIES Act (2016) requires all public, federal buildings to have baby changing stations in both men's and women's rooms
- According to a survey commissioned by Proctor & Gamble, 9 out of 10 dads have gone into a public restroom that has not had a changing station

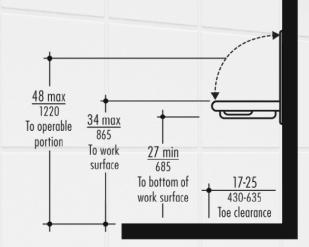


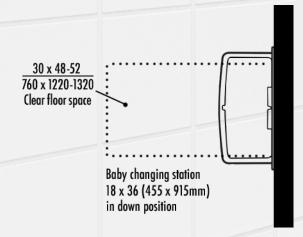
Koala Kare's Extensive Selection



Baby Changing Stations

- Locate to provide for needs of users but not prevent other patrons (including those in wheelchairs) access to fixtures and dispensers in restroom.
- Position baby changing stations in corners or add screens on open sides that extend below 27" above floor for the full depth of the open changing bed.
- Not all vertical units are ADA compliant. Check documentation from the manufacturer.





Adult & Special Needs Changing Stations

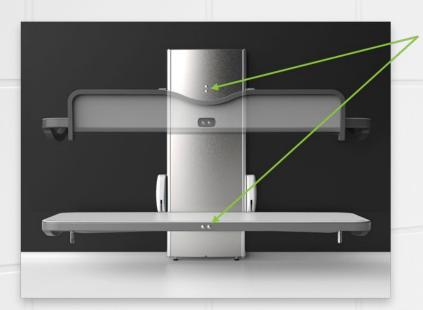
- Becoming more common in the U.S.
- Likely Locations
 - Airports
 - Shopping Centers
 - Schools
- Safely accommodates individuals and their caregivers
- Adjustable height changing stations ensure inclusivity and comfort for loved ones with disabilities
- Legislation enacted in AZ and CA.
 Pending in other states



Koala Kare Special Needs Changing Station



Special Needs Changing Stations



- Single hand operation through integrated "recessed" button controls for height adjustment on station and wall panel.
- Battery Back-up in case of power outage for safe emergency lowering
- Height adjustability allows for safe lateral transfer

Special Needs Users

- Individuals who are obese
- People with stability or balance issues
- Elderly or frail individuals
- Parents with infants
- Users of mobility equipment
- People who are short, tall, large or heavy
- People with injuries and health problems
- People with psychological and behavioral disabilities



Bariatric Design

- Obesity and bariatric design requirements
 - Specialized toilets:1,000+ lbs
 - Toilet seat height: 17"-19"
 - Minimum turning radius: 6'
- Small things matter for seniors, the handicapped and obese.
 - Mechanisms must be easily operated



Bariatric Grab Bars

- Obese individuals who experience a fall are more likely to be hospitalized longer
- Ensure that:
 - Bariatric grab bars can withstand 750 pounds
 - The wall can withstand the weight—work with an engineer when necessary



Learning from Healthcare Facilities

- Healthcare facilities utilize innovative solutions and design principles:
 - Recessed receptacles
 - Hooks and shelves
 - Larger toilet compartments and passageways
 - Larger restrooms
 - Resilient finishes
 - LED-assisted amenities



Potential Hygiene Solutions

- Touchless handwashing and drying
- Counter-mounting accessories
- Appropriate hand drying solutions
- Waste/diaper disposal and dispensers
- Touchless plumbing fixtures
- Toilet compartment door latches to operate without grasping



PRIVADA® Cubicles Hands-Free Door Latch

Maintenance Strategies

- Smooth, non-porous, easily cleanable surfaces
- Anti-microbial surfaces
- Universal consumables, such as soap and paper towels
- Counter-mounted, top-fill soap dispensers
- Singe towel dispensing rod accessories
- Adjustable towel lengths
- Multiple hand drying options



Other Comfort Amenities

- Ample clear floor space
- Modified lighting
- Low-noise hand dryers
- Waste receptacles
- Mobile device storage



B-635 Klutch Mobile Device Holder

Social Responsibility

- Supports return on investment, competitiveness, inclusiveness and loyalty
- Increase the number of public restrooms, their size and providing more varied types of restrooms
- Demonstrate commitment to inclusivity
- A direct way to help build healthy, sustainable, equitable communities



Thank you for your interest in Multigenerational Restroom Design.

Please contact Bobrick Washroom Equipment, Inc. or Koala Kare Products with any questions.



