

Reimagining Restrooms for Human Health & Wellness

An Introduction to Design & Product Strategies for Cleaner, Healthier Restrooms



Subject Matter Experts

Juliet Ferrelli Director of Infection Prevention Allegheny Health Network



David Dickman, AAP, CIMP Consultant **Allynt Solutions**



Lee Pasteris, NCIDQ Design Director, Principal Gensler

Associate, Interior

Designer Gensler



Vice President, External **Affairs Bobrick**







Top Challenges for Restrooms

- Crowded, enclosed spaces
- Physical distancing
- Airflow & moisture
- Numerous touchpoints
- Access to hygiene amenities
- Entry & exit



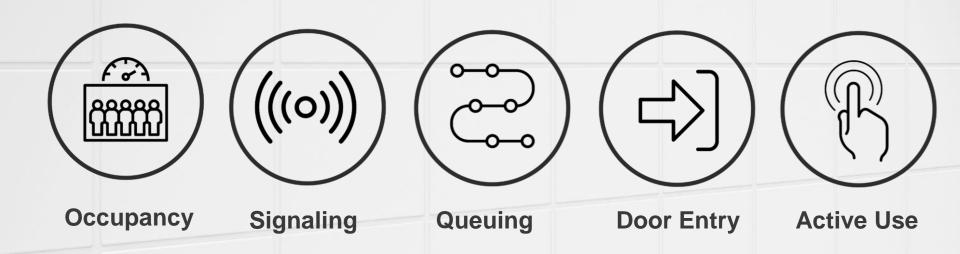
Centers for Disease Control (CDC) Guidance

- Frequent, proper handwashing & drying
- Controlling overcrowding and traffic of spaces
- Ensure adequate ventilation and airflow/quality
- Signage or indications for proper distancing/hygiene practices
- Cleaning and disinfecting with EPAapproved disinfectants
- Increasing the frequency of cleaning






Protocols & Strategies to Consider to Address Health & Wellness Challenges



Healthy Product Solutions



Design Case Study

A 360° perspective for evaluating post-COVID design

Overall Risk Assessment

- Physical distancing & density
- Airflow & moisture
- Touchpoint reduction

Mitigation, Cleaning & Maintenance

- Consumable management
- Manufacturer documentation
- Stockout & downtime prevention
- Ease of cleaning & maintenance
- Facility auditing & monitoring



Space Design

- Entry & exit doors
- Queuing & gathering
- Traffic flow
- Signage
- Accessibility

Product Selection

- Touchless products
- Ease of maintenance & refills
- Innovative solutions
- Waste disposal
- Toilet compartment enhancements

Effective Handwashing & Drying

Design Perspective

- Automatic preferred for reduction of touchpoints and peace of mind
- Users always interact with dispensers—automatic or manual before they wash their hands
- Evaluate pros and cons of paper towels versus hand dryers







Positioning Facilities for Handwashing Success

Maintenance Perspective

- If buildings don't have soap, towels and hot water, patrons won't wash and dry their hands
- Take care in product selection to reduce risk of "dispenser downtime"
- Dispensers and fixtures—free of buildup and debris—should be easy to disinfect, sanitize and restock
- Products should be easy to obtain refills for—and refill



Proprietary vs. Non-Proprietary Soap Cartridges

- Staff must replace each plastic cartridge with a new one
- Prone to supply chain disruptions and stockout issues
- Empties faster, resulting in excess packaging waste
- Labor intensive and expensive
- Non-proprietary systems minimize soap reliability concerns



Effective Handwashing & Drying

B-824 SureFlo® Automatic Liquid Soap Dispenser

- Touch-free, automatic operation with precise electronic activation system
- Reliable hygiene; top-filled with bulk soap
- 25% labor savings compared to under-counter solutions
- ROI averages one year
- Polished chrome finish for design continuity
- 57% reduction in post-consumer waste



B-824 SureFlo® Automatic Liquid Soap Dispenser

Effective Handwashing & Drying

Designer Series Soap Dispensers & Faucets

- All the benefits of B-824 SureFlo® with a range of finishes with matching faucets
- Finishes include:
 - Polished Chrome
 - Polished Nickel
 - Brushed Nickel
 - Polished Brass
 - Matte Black



B-852 and B-8872 Matte Black Designer Series Soap Dispenser and Faucet

Positioning Facilities for Handwashing Success

B-823 Manual Foam Soap Dispenser

- Frees facilities from proprietary contracts
- Top-fills with bulk soap
- Helps keep stockrooms and dispensers full, ensuring patrons always have access to soap



Positioning Facilities for Handwashing Success

B-830 SureFlo® Tank-in-a-Box System

- Significantly reduces servicing time
- Eliminates need to remove panels to change cartridges
- Low-soap indicator light and built-in reservoir



Effective Handwashing & Drying

B-3725 ADA Recessed Hand Dryer

- Oversized, absorbent alcove captures water to prevent unsanitary water trails
- Labor savings
- Slim, minimalistic, ADA-compliant design



B-3725 ADA Recessed Hand Dryer

Additional Product & Design Solutions

- Eliminate water trails by countermounting accessories, other products
- Touchless, floor-standing waste receptacles between lavatories
- Touchless hand dryers combined with towel dispenser, waste receptacle
- Personal device holders
- Non-porous surfaces prevent bacteria accumulation and enable effective cleaning



Additional Product Solutions

B-635 Klutch Mobile Device Holder


- Up to 75% of Americans use smart devices in the restroom
- Keeps devices safe and far away from wet or unsanitary restroom surfaces



B-635 Klutch Mobile Device Holder

Additional Product Solutions

B-635 Klutch Mobile Device Holder



Toilet Compartment Solutions


- Touchless plumbing fixtures
- Add paper towel dispenser, waste disposal and hand sanitizer dispenser inside toilet compartments, at urinals
- Toilet compartment door latches to operate without grasping
- Non-porous surfaces prevent bacteria accumulation and enable effective cleaning
- Consider additional amenities



PRIVADA Cubicles Hand-Free Door Latch

Proper Waste Disposal

- Automatic or foot-operated waste disposal
- Waste receptacles near entry/exit and corners
- Can be recessed or within combination units





Signage

An Emerging Product Offering









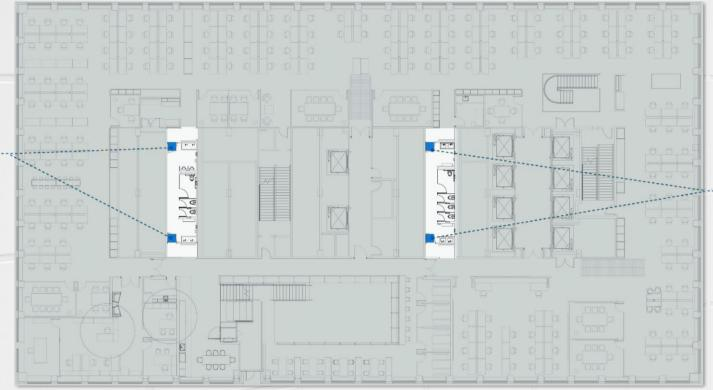
Concept Plan

Hands-Free Access



Hands Free Access







Hands Free Access

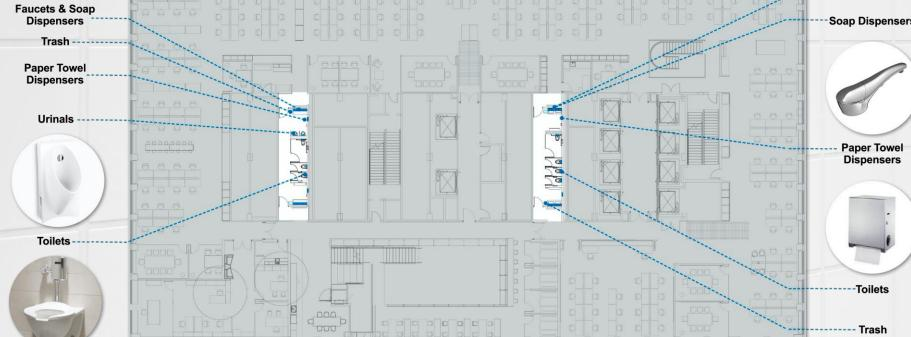




Concept Plan


Hands-Free Fixtures



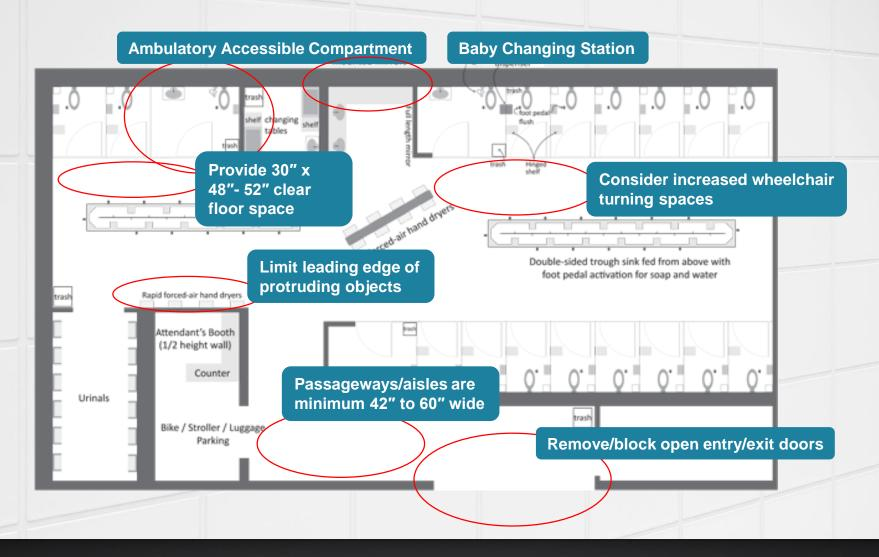


Space Planning Solutions

- Maintain 6' physical distancing spacing
- Remove or block open exit/entry doors
- Hand sanitizer stations outside the restroom
- Reduce restroom capacity
- Add urinal screens between lavatories above countertop surface
- Increase height of toilet compartments and urinal screens
- Shared, non-gendered handwashing stations



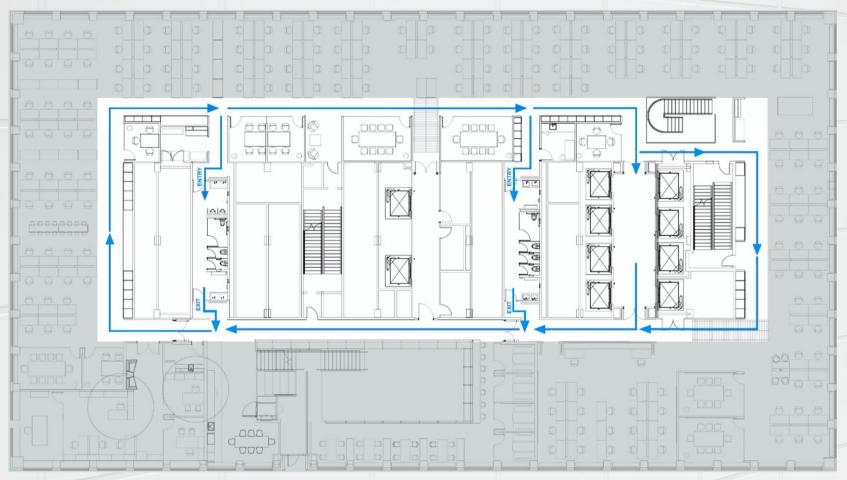
Maintaining Accessibility





Concept Plan

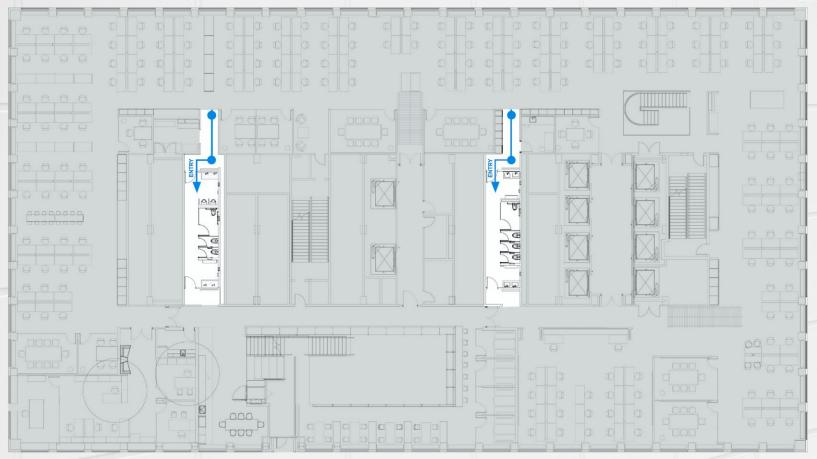
Circulation





Concept Plan

Queuing Areas



Thank you for your interest in Reimagining Restrooms for Human Health & Wellness.

Please contact Bobrick Washroom Equipment, Inc. if you have questions related to the information presented within this program.

